Carl Fisher, Terri Christison, Barbara Shao, and Linda Lopez Thermo Fisher Scientific, Sunnyvale, Ca, U.S.A.

Key Words

Drinking water, Wastewater, Municipalities, IonPac AS18-4 $\mu\text{m},$ HPIC, ICS-5000^+

Goal

Demonstrate high resolution and short run times using a 4 μm resin anion-exchange separation column on a high-pressure ion chromatography system.

Introduction

In 1993, the U.S. EPA Method 300.0 (A) defined the use of the Thermo Scientific[™] Dionex[™] IonPac[™] AS4A anion-exchange column to determine inorganic anions in environmental waters using a manually prepared carbonate/bicarbonate eluent and suppressed conductivity detection.¹ With the introduction of Reagent-Free[™] ion chromatography (RFIC[™]) systems, hydroxide-based eluents were electrolytically generated inline on anion-exchange columns optimized for hydroxide chemistry. Reagent-free IC systems deliver reproducible and precise eluent concentrations that are produced inline by the addition of just water. These systems eliminate labor that would normally be spent on manual eluent preparation, removing a potential source of error and operator-to-operator variability.

The Dionex IonPac AS18-4µm column is a newly developed high capacity column with AS18 chemistry using 4 µm resin particles.² The Dionex IonPac AS18 column was developed as an alternative to the AS4A column; the AS18 is designed for use with EPA Method 300.0 (A) using Electrolytically Generated hydroxide eluents. These smaller resin particles allow an optimal combination of fast speed and high resolution. For the determination of inorganic anions in water samples, a comparison of the new 4 µm versus the previous 7.5 µm resin Dionex IonPac AS18 column is performed.



With the introduction of high-pressure IC, the Thermo Scientific[™] Dionex[™] ICS-5000⁺ Reagent-Free HPIC[™] system has been designed to operate at pressures up to 5000 psi using all column formats: standard (4 mm i.d.), microbore (2 mm i.d.), and capillary (0.4 mm i.d.). Higher operating pressures allow the use of faster flow rates, which result in shorter run times.

This document presents the advantages of using the small-particle size microbore (2 mm i.d.) Dionex IonPac AS18-4µm column, in combination with the Dionex ICS-5000⁺ HPIC system to obtain fast and efficient separation of inorganic anions in municipal drinking and wastewater samples.



Equipment

Dionex ICS-5000+ HPIC system

- Thermo Scientific Dionex SP/DP Pump module
- Thermo Scientific Dionex EG Eluent Generator module with high-pressure degas module
- Thermo Scientific Dionex DC Detector/ Chromatography module
- Thermo Scientific Dionex AS-AP Autosampler
- Thermo Scientific[™] Dionex[™] Chromeleon[™] Chromatography Data system (CDS) software ver. 6.8 or 7.1

Reagents and Standards

18 M Ω -cm degassed deionized water

Fisher Scientific reagents, ACS Grade

Samples

Municipal drinking and wastewater samples collected from two cities in California.

Conditions			
Columns:	Dionex IonPac AG18-4µm, 2 × 50 mm Dionex IonPac AS18-4µm, 2 × 150 mm		
Eluent Source:	Thermo Scientific Dionex EGC 500 KOH Eluent Generator Cartridge Thermo Scientific Dionex CR-ATC 500 Continuously Regenerated Anion Trap Column		
Eluent:	23 mM KOH		
Flow Rate:	0.25, 0.30, 0.38 mL/min for flow rate experiments 0.38 mL/min for samples		
Column Temp.:	30 °C		
Inj. Volume:	5 μL		
Detection:	Suppressed conductivity, Thermo Scientific [™] Dionex [™] ASRS [™] 300 Self-Regenerating Suppressor, recycle; 15, 18, 22 mA		
Background Conductance:	< 1.0 µS		
Noise:	< 3 nS		
System backpress	sure: 2500–3600 psi		

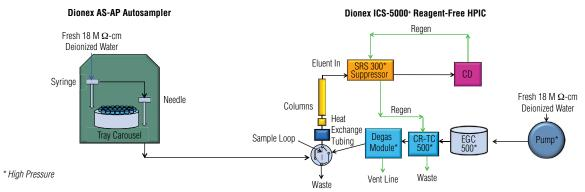


Figure 1. Flow diagram for the high-pressure Dionex ICS-5000+ Reagent-Free HPIC system.

Product name	Type, Capillary	Dionex Part Number		
Dionex EGC 500 KOH*	Anion Eluent Generator cartridge	075778		
Dionex CR-ATC 500*	Anion electrolytic trap column	075550		
Dionex IonPac AG18-4µm	Anion guard column	076037		
Dionex IonPac AS18-4µm	Anion separation column	076036		
Dionex ASRS 300*	Anion suppressor	064555		
Dionex HP Degas Module*	Degas module	075522		
Dionex HP fittings (blue)	Bolts / Ferrules*	074449 / 074373		
EG Degas HP cartridge	High pressure degas cartridge, up to 5000 psi	074459		
Dionex AS-AP autosampler vials	Package of 100, polystyrene vials, caps, blue septa	074228		

Table 1. Consumables Table.

Standard and Sample Preparation

The calibration standard solutions were prepared by diluting individual standard stock solutions to obtain the final concentrations listed in Figures 2–4.

Sample solutions were diluted with 18 M Ω -cm resistivity deionized water and filtered with a syringe filter (0.45 µm) without any pretreatment prior to injection. The amount of sample dilution is indicated in Figure 4.

Instrument Setup and Installation

Tip: To achieve the best chromatography with high-pressure IC, it is important to use high pressure connectors and ferrules (see Table 1) for all connections prior to the suppressor. The high-pressure Dionex ICS-5000⁺ HPIC Reagent-Free system is designed to operate from 2000 to 5000 psi. To set up this application, plumb the consumables and modules of this system according to Figure 1.

Install and hydrate the Dionex EGC 500 cartridge, Dionex CR-TC 500 trap column, and 2 mm Dionex SRS 300 suppressor according to the product manual instructions. Complete the installation according to the flow diagram, using high-pressure connectors and ferrules (blue) for all of the fittings from the pump prior to the suppressor. Standard pressure fittings can be used for the suppressor and detector connections. Detailed instructions are described in Technical Note TN 129, the product manuals, and the instrument installation and operator's manuals.³⁻⁶

Results and Discussion

Figure 2 shows a comparison of the smaller-particle-size (4 μ m) column Dionex IonPac AS18-4 μ m, 2 × 150 mm with the larger-particle-size (7.5 μ m) column Dionex IonPac AS18-Fast, 7.5 μ m, 2 × 150 mm for the separation of nine anions in a standards mixture. Note that only half the amount of standard mixture was injected onto the 4 μ m column. Good separation was obtained with both columns, although resolution and peak efficiency were enhanced with the smaller-particle-size column (4 μ m). This better resolution can be exploited to achieve faster run times by using elevated flow rates without the loss of peak discrimination.

Figure 3 illustrates the analysis of nine inorganic anions using a Dionex IonPac AS18-4 μ m, 2 × 150 mm column with several flow rates. At a flow rate of 0.38 mL/min, all of the analytes were separated within 6 minutes with no loss of resolution compared to the slower runs. At this flow rate, a backpressure of 3600 psi is produced, which is well within the maximum pressure limit (5000 psi) of the Dionex ICS-5000⁺ HPIC system.

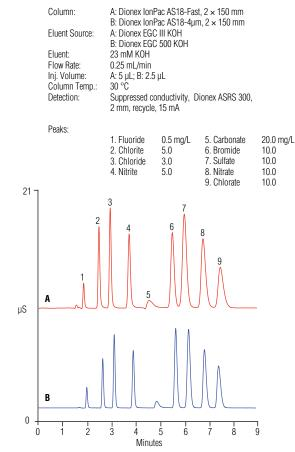


Figure 2. Comparison of the separation of nine inorganic anions using small-particle (4 μ m) and large-particle (7.5 μ m) analytical columns.

Column: Dionex IonPac AG18-4µm, Dionex IonPac AS18-4µm, 2 × 150 mm Fluent Source: Dionex EGC 500 KOH Eluent: 23 mM KOH Flow Rate: A: 0.25. B: 0.30. C: 0.38 mL/min Inj. Volume: 5μL Column Temp .: 30 °C Detection. Suppressed conductivity, Dionex ASRS 300, 2 mm, recycle A: 15, B: 18, C: 22 mA Back Pressure: A: 2500; B: 3000; C: 3600 psi Peaks:

-	1. Fluoride 2. Chlorite 3. Chloride	0.5 mg/L 1.0 3.0	6. Bromide 7. Sulfate 8. Nitrate	10.0 mg/L 10.0 20.0
	3. Chloride	3.0	 Sulfate Nitrate 	10.0 20.0
	4. Nitrite	5.0	9. Chlorate	10.0

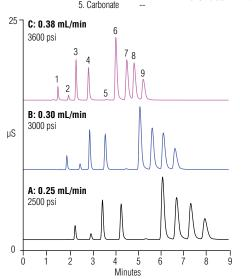


Figure 4 shows the determination of inorganic anions in municipal drinking and waste water samples using a Dionex IonPac AS18-4 μ m, 2 × 150 mm column. The five anions that are commonly found in municipal water samples were resolved within 5 min, demonstrating the speed with which such runs can be performed using this column.

	Column: Eluent Source: Eluent: Flow Rate: Inj. Volume: Column Temp.: Detection: Samples: Dilutions:	Dionex IonPac AG18-4µm, Dionex IonPac AS18-4µm, 2×150 mm Dionex EGC 500 KOH cartridge 23 mM KOH 0.38 mL/min 5 µL 30 °C Suppressed conductivity Dionex ASRS 300, 2 mm, recycle, 22 mA A. City 1 Drinking Water B. City 2 Drinking Water C. City 1 Wastewater D. City 2 Wastewater D. City 2 Wastewater A: Undiluted B: 5-fold dilution C-D: 10-fold dilution						
31 -		2	Peaks:					
			1. Fluoride 2. Chloride 3. Carbonate	A 0.86 mg/L 18.0 	B 0.11 36.0	C 0.77 250	D 0.56 160	
			4. Sulfate 5. Nitrate	12.0 0.57	38.0 2.90	102 84.0	110 43.0	
μS			4	-				
	D 1		3	5				
	C							
	В			~				
	A			~				
0 -	0 1	2 3	3 4 Minutes	5 6	7	8		

Figure 4. Determination of inorganic anions in municipal drinking and waste water samples.

Conclusion

This technical note demonstrates how the Dionex IonPac AS18-4 µm anion-exchange column can be used in combination with the Dionex ICS-5000⁺ HPIC system to obtain efficient separations with high resolution. It was demonstrated that all five anions present in samples eluted within 6 minutes. The efficiency of the Dionex IonPac AS18-4 µm analytical column permits the use of higher flow rates, reduces run times and, therefore, increases throughput for determination of inorganic anions in environmental water samples.

Additional information on inorganic anion determination in environmental and drinking water samples using standard bore and microbore IC are reviewed in application note AN 154 and application brief AB 132.⁷⁻⁸

References

- 1. U.S. EPA Method 300.0, rev 2.1, Determination of Inorganic Anions in Water by Ion Chromatography, U.S. Environmental protection Agency, Cincinnati, OH, 1993.
- 2. Thermo Scientific Dionex IonPac AS18-4µm Hydroxide-Selective Anion-Exchange Capillary Column, http:// www.dionex.com/en-us/products/columns/ic-rfic/ hydroxide-selective-packed/ionpac-as18-4um/ lp-111535.html
- 3. Thermo Fisher Scientific. Dionex Technical Note 129, Configuring High-Pressure IC Systems for Analytical Flow Rates, Dionex Doc No. TN70317, Sunnyvale, CA, 2012.
- 4. Thermo Fisher Scientific. Dionex Product Manual for Anion Self-Regenerating Suppressor 300 and Cation Self-Regenerating Suppressor 300. Dionex Doc No. 031956, Sunnyvale, CA, 2009.
- 5. Thermo Fisher Scientific. ICS-5000⁺ Installation instructions. Dionex Doc No. 065447, Sunnyvale, CA, 2011.
- Thermo Fisher Scientific. Dionex AS-AP Operator's Manual. Dionex Doc No. 065361, Sunnyvale, CA, 2012.
- Thermo Fisher Scientific. Application Note 154, Determination of Inorganic Anions in Environmental Water Using a Hydroxide-Selective Column. Dionex LPN 1539, Sunnyvale, CA 2003.
- Thermo Fisher Scientific. Application Brief 132, Determination of Anions in Municipal Drinking Water by Fast IC Using a Hydroxide Eluent. Dionex LPN 2874, Sunnyvale, CA 2011.

www.thermofisher.com/dionex

©2016 Thermo Fisher Scientific Inc. All rights reserved. PEEK is a trademark of Victrex PLC. All other trademarks are the property of Thermo Fisher Scientific Inc. and its subsidiaries. This information is presented as an example of the capabilities of Thermo Fisher Scientific Inc. products. It is not intended to encourage use of these products in any manners that might infringe the intellectual property rights of others. Specifications, terms and pricing are subject to change. Not all products are available in all countries. Please consult your local sales representative for details.

Australia +61 3 9757 4486 Austria +43 1 333 50 34 0 Belgium +32 53 73 42 41 Brazil +55 11 3731 5140 China +852 2428 3282 Japan +81 6 6885 1213 Korea +82 2 3420 8600 Netherlands +31 76 579 55 55 Singapore +65 6289 1190 Sweden +46 8 473 3380 Switzerland +41 62 205 9966 Taiwan +886 2 8751 6655 UK/Ireland +44 1442 233555 USA and Canada +847 295 7500

